

FBT Series Filter Housings

5-ROUND FILTER HOUSING

for sanitary liquid filtration



FBT Series

5-ROUND FILTER HOUSING

Description

FBT Series sanitary housings are designed specifically for liquid filtration in the food and beverage industry.

- Enhanced cleanability and microbiological safety due to crevice-free, polished and hygienic design
- Corrosion resistance and durability with 316L stainless steel wetted parts and high-quality welds
- Cost-effective without sacrificing quality and performance

FBT Housings are available in a standard sanitary design allowing a variety of connection options, or in a 3-A sanitary design, which meets the requirements of 3-A Sanitary Standards #10-04.

Features and Benefits

- T-style multi-round housing
- Suitable for flow rates up to 378 liters/min (100 USgpm) depending upon cartridge type and size
- Suitable for CIP and SIP
- Beveled housing tubesheet and aseptic-style housing seal provides enhanced drainability and a crevice-free connection between the housing head and bowl
- Electropolished head and elbows and mirror polished bowl ensures optimal cleanability in critical areas while maintaining cost-effectiveness
- New cartridge locking design features additional cut-outs to traditional half-moon portions of the Code 7 bayonet locks, enhancing cleanability and drainability, (Figure 1)
- Operator-friendly V-Band housing closure simplifies handling
- Housings with clamp coupling and butt weld connection options meet the design requirements of 3-A Sanitary Standards #10-04
- Design satisfies EC Pressure Equipment Directive (PED) 97/23/EC, ATEX 94/9/EC Group II Category 2

FBT Series Filter Housings

Technical Information

Specifications

Minimum / Maximum Operating Pressure ¹	-1 to 10 bar (-14.5 to 150 psig)
Minimum / Maximum Operating Temperature ²⁵	Fluorocarbon Elastomer and Silicone seals -10 to 150 °C (14 to 300 °F) EPR seals -10 to 121 °C (14 to 250 °F)
Steam Sterilization ²⁵	Fluorocarbon Elastomer and Silicone seals 3.7 bar / 150 °C max (53 psig / 300 °F) EPR seals 1 bar / 121 °C max (14.5 psig / 250 °F)
Materials of Construction	Wetted parts 316L stainless steel
Housing Seal Options ^{3,4}	Fluorocarbon Elastomer Silicone EPR
Surface Finish	≤ 0.8 micron Ra (≤ 32 Ra microinches)
Connections	DIN 11851 Clamp Coupling Butt Weld
Filter Cartridge Compatibility ⁵	Pall Code 2 or Code 7 single open-end
Design Specification	Design capability of 4 times maximum operating pressure. Each housing is hydrostatically tested to 1.6 times maximum

- ¹ Maximum operating pressure ratings are vessel ratings only. Safe operating temperature and pressure will depend on filter cartridge and seal used. For compatibility details, please contact Pall.
- $^{\rm 2}$ For applications involving fluids below 0 °C (32 °F), please contact Pall.
- ³ Check local pressure vessel code requirements.
- ⁴ Seal materials meet FDA requirements for food contact use detailed in 21 CFR Section 177.2600 (excluding milk and edible oils). Additionally, seal materials in 3-A Series housings meet the requirements specified by 3-A Sanitary Standards #10-04.
- ⁵ Refer to Pall Food and Beverage filter cartridge literature for additional guidelines on use.





Figure 1

FBT Series Filter Housings

Technical Information

FBT05 and FBT05 3-A Series Housings

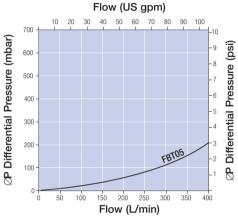
Nominal Dimensions in mm (inches) – for specific dimensions, please contact Pall

Code	Cartridge Height	A	B1 FBT05	B2 FBT05 (3-A)	C - Element Removal	D - DIN Connection	D - Clamp Connection	D - Butt Weld Connection
10	254 (10)	893.5 (35.2)	603 (23.7)	631 (24.8)	310 (12.2)	370 (14.6)	381 (15)	370 (14.6)
20	508 (20)	1143.5 (45.0)	854 (33.6)	882 (34.7)	560 (22.0)	370 (14.6)	381 (15)	370 (14.6)
30	762 (30)	1392.5 (54.8)	1102 (43.4)	1130 (44.5)	807.5 (31.8)	370 (14.6)	381 (15)	370 (14.6)
40	1016 (40)	1641.5 (64.6)	1351 (53.2)	1379 (54.3)	1057 (41.6)	370 (14.6)	381 (15)	370 (14.6)

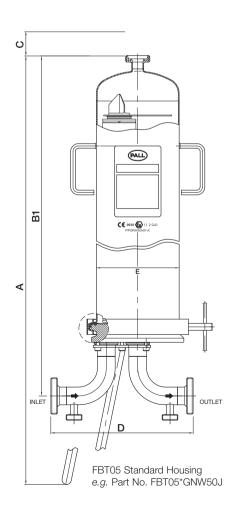
Volume and Weight

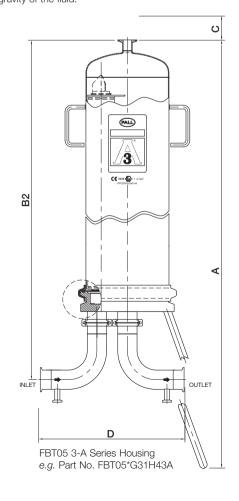
Code	Volume L (US Gal)	Weight kg (lb)	
10	13.7 (3.6)	26.9 (59.0)	
20	22.7 (6.0)	29.1 (64.1)	
30	31.8 (8.4)	30.4 (66.8)	
40	40.9 (10.8)	33.6 (73.9)	

Typical Water Flow / Pressure Drop Characteristics*



* The flow/pressure drop curve refers to the empty housing only, for water at 20 °C (68 °F). For other liquids, multiply housing pressure drop by the specific gravity of the fluid.





FBT Series

5-ROUND FILTER HOUSING

FBT Series Filter Housings

Ordering Information

This is a guide to the part numbering structure and possible options only. For availability of specific options, please contact Pall.

Part Number: FBT 05

Table 1

G Table 2



Example Part Number: FBT 05 1

FBT 05 1 G 31 H4 3

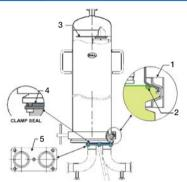
Note: See bold reference codes in the tables.

Table 1

Code	Cartridge Height
1	254 mm (10")
2	508 mm (20")
3	762 mm (30")
4	1016 mm (40")

Table 3

Code	Housing Seal Options
Н	Fluorocarbon Elastomer
H4	Silicone
J	FPR



Spare Parts

Description	Quantity	Material	Part No.
Bowl seal [2]	1	Н	ORHPW-676
Bowl seal [2]	1	H4	ORH4PW-676
Bowl seal [2]	1	J	ORJPW-676
2" Clamp seal [4]	2	Н	LS00167
2" Clamp seal [4]	2	H4	LS00100
2" Clamp seal [4]	2	J	LS00101
Retaining plate [3]	1	316L s/s	ACS0919AA
Clamp plate and bolts (std) [5]	1	304 s/s	CC67520
Bowl clamp (std) [1]	1	304 s/s	ACS0922DM
Bowl clamp [1] (3-A Series)	1	304 s/s	ACS0924DM
2" V-clamp (3-A Series)	2	304 s/s	ACS0382DA

Table 2

Code	Inlet / Outlet	Vent	Drain	
NW50	NW50 DIN 11851	NW25 DIN 11851	NW15 DIN 11851	
31	2" Clamp Coupling	1" Clamp Coupling	½" Clamp Coupling	
34	Butt Weld 50.8 x 1.6	Butt Weld 25.4 x 1.6	Butt Weld 12.7 x 1.6	

Table 4

Code	Housing Design
Blank	Standard
3A	3-A Series

Note: Housings with clamp coupling and butt weld connection options are available in both Standard and 3-A Series design. Housings with DIN connections are only available in Standard design.









Figure 2 Figure 3 Figure 4 Accessories pictured are shown in DIN 11851 option.

Figure 5

Optional Accessories

Description	Connections	Seal Material	Part Number	Connections	Seal Material	Part Number
Vent Kit - Gauge (Figure 2)	NW25 (DIN 11851)	H H4 J	ACS0949AM ACS0950AU ACS0951AM	1" Clamp Coupling	H H4 J	ACS0958AM ACS0959AU ACS0960AM
Vent Kit - Stäubli* Vent Valve (Figure 3)	NW25 (DIN 11851)	H H4 J	ACS0952AM ACS0953AU ACS0954AM	1" Clamp Coupling	H H4 J	ACS0961AM ACS0962AU ACS0963AM
Vent Kit - Stäubli* Vent Tee (Figure 4)	NW25 (DIN 11851)	H H4 J	ACS0946AM ACS0947AU ACS0948AM	1" Clamp Coupling	H H4 J	ACS0955AM ACS0956AU ACS0957AM
Drain Kit - Hosetail Valve (Figure 5, 2 required per housing)	NW15 (DIN 11851)	H H4 J	ACS0929EM ACS0930EU ACS0931EM	½" Clamp Coupling	H H4 J	ACS0932AM ACS0933AU ACS0934AM

[†] Connection kits are supplied either with DIN 11851 connection type or clamp coupling type. Please choose the desired option. Seal material options are H (Fluorocarbon Elastomer), H4 (Silicone) and J (EPR).



Pall Food and Beverage

25 Harbor Park Drive
Port Washington, NY 11050
+1 516 484 3600 telephone
+1 866 905 7255 toll free US
foodandbeverage@pall.com

Portsmouth - UK +44 (0)23 9230 2269 telephone +44 (0)23 9230 2509 fax industrialeu@pall.com

Visit us on the Web at www.pall.com/foodandbev

Pall Corporation has offices and plants throughout the world. For Pall representatives in your area, please go to www.pall.com/contact

Please contact Pall Corporation to verify that the product conforms to your national legislation and/or regional regulatory requirements for water and food contact use.

Because of technological developments related to the products, systems, and/or services described herein, the data and procedures are subject to change without notice. Please consult your Pall representative or visit www.pall.com to verify that this information remains valid.

© Copyright 2010, Pall Corporation. Pall and (PALL) are trademarks of Pall Corporation.

© indicates a trademark registered in the USA. Filtration. Separation. Solution.sw is a service mark of Pall Corporation. * indicates a trademark of Stäubli. 3-A and the 3-A logo are registered trademarks of 3-A Sanitary Standards Inc.