

SUPRApak L Series Filter Systems



SUPRApak Series

SUPRApak L Series-SA filtration units are turn-key systems designed for use with SUPRApak L filter modules. They revolutionize depth filtration applications in the food and beverage industry, providing a cost-effective alternative to classical sheet filtration.

Features	Benefits		
Closed filtration system	 Increased process safety and product quality; minimized product losses, product contamination risk and personnel exposure to process fluids 		
Installation package with standard accessories	Turn-key installation allows quick integration into existing system		
Compact design with high filtration area	Extremely high throughput at low investment cost		
Drainable, low hold-up volume assembly	Higher product yield; minimized cleaning costs		
High quality internal surface finish, sanitary and crevice-free design	Enhanced cleanability		
Flexible modular design	Production volumes can be matched to equipment capacity; capability for future expansion		
External tensioning device with preset torque limit	Provides secure operation without bypass		
Dual inlet connections on sizes exceeding 3 modules	Minimizes product mixing zones		
Simple, quick installation and servicing	Reduced labor, maintenance and downtime costs		
Filter module lifting device available on request	Eases filter installation and removal		
European ATEX Directive, Group 2, Category III documentation (Zones 1/21 and 2/22)	Suitable for use in potentially explosive environments		

SUPRApak L Series-SA Filter Systems Technical Information

Description

SUPRApak L filtration units provide a closed system approach to high capacity depth filtration, maximizing product protection and minimizing product losses. Lower cost of ownership is achieved due to higher throughput, yield improvement, and reduced handling, cleaning, maintenance and downtime costs, when compared to sheet filtration.

SUPRApak L technology is ideal for use in distilled spirits, beer, sweetener, enzyme, gelatin, yeast extract, and other food and beverage applications.

SUPRApak L Series-SA units provide a complete installation package including standard accessories, which allows quick integration into an existing system. They hold from one to six SUPRApak L modules, representing up to approximately 60 m² (646 ft²) of filtration area in a very compact and low hold-up volume design. They are available either in single dome or flexible modular design.

Specifications

Minimum/Maximum Design Pressure 1,2		Liquids: -1 to 8 barg (-14.5 to 116 psig) Gases: -1 to 3.5 barg (-14.5 to 50.8 psig)		
Minimum/Maximum Operating Temperature 1		-10 to 150 °C (14 to 302 °F)		
Materials of Cor	nstruction	Wetted parts 1.4404 (AISI 316L stainless steel)		
Sealing Materia	ls³	EPDM elastomer		
Internal Surface Finish	Housing	≤ 0.8 micrometers Ra (≤ 32 Ra microinches), electropolished		
	Piping	≤ 0.8 micrometers Ra (≤ 32 Ra microinches)		
Internal Welds	Housing	Dressed and blended to provide uniform ripple- and crevice-free surface to \leq 0.8 micrometers Ra (\leq 32 Microinches), electropolished		
	Piping	Weld finish is as welded, with a uniform, crevice-free profile. \leq 1.6 micrometers Ra (\leq 63 Ra microinches), pickled and passivated or bright annealed		
Connections	Inlet/Outlet	DN65 (DIN 11851) 2.5 inch ISO 2852 clamp coupling compatible adaptors available by specific order		
	Feed Fluid Vent	DN6 (8 mm / 0.31 inch OD) hose tail		
	Filtrate Vent	DN6 (8 mm / 0.31 inch OD) hose tail		
	Drains-Piping	DN15 (18 mm / 0.71 inch OD) hose tail;		
Drain-Safety Valve		DN32 (34 mm / 1.34 inch OD)		
Module Compatibility ⁴		SUPRApak L series modules		

- ¹ Maximum design pressure and temperature ratings are vessel ratings only. Safe operation will also depend on filter module and housing gasket use. EPDM assembly seals restrict continuous operating temperature to 130 °C (266 °F). For details on module temperature limitations, please refer to SUPRApak module literature.
- ² Design satisfies EC Pressure Equipment Directive (PED Assessment) (Fluid Group 2, Category III, Module H). Pressure rating is suitable for non-hazardous liquids or gases. The PED category and fluid group classification indicates suitability of housing use on distilled spirits less than 70% by weight absolute alcohol. For such applications, the maximum allowable temperature must be below the flash point. For 70% by weight absolute alcohol the flashpoint is 21 °C (69.8 °F).
- ³ Please contact Pall to ensure the products meet specific National Legislation and/or Regional Regulatory requirements for food contact use.
- ⁴ Refer to Pall Food and Beverage SUPRApak module literature for additional guidelines on use.

SUPRApak L Series-SA Filter Systems

Technical Information

SUPRApak L Series-SA systems are supplied with standard accessories, which include different components depending on the housing height.

1 to 3-High Housings:

• An inlet and an outlet butterfly valve, a safety device with drain assembly, a feed fluid vent assembly including sight glass, vent and pressure gauge, a downstream drain assembly with pressure gauge, and a downstream nonreturn valve

4 to 6-High Housings:

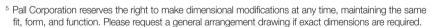
• Two inlet and one outlet butterfly valves, a safety device with drain assembly, a vertical riser pipe with feed fluid vent assembly including sight glass, vent and pressure gauge, a downstream drain assembly with pressure gauge, and a downstream non-return valve

For additional accessories, see Optional Accessories.

Nominal Dimensions in mm (inches) —

For specific dimensions, please contact Pall⁵.

	L-100	L-200 L-210	L-300 L-311 L-320	L-421 L-430	L-520 L-522	L-630 L-632
A ⁶	1360 (53.5)	1874 (73.8)	2389 (94.1)	2870 (113)	3604 (141.9)	4113 (161.9)
В	1021 (40.2)	1280 (50.4)	1539 (60.6)	1797 (70.7)	2056 (80.9)	2316 (91.2)
С	877 (34.5)	1134 (44.6)	1392 (54.8)	1652 (65.0)	1912 (75.3)	2172 (85.5)
D ⁷	320 (12.6)	320 (12.6)	320 (12.6)	320 (12.6)	320 (12.6)	320 (12.6)
E ⁸	600 (23.6)	600 (23.6)	600 (23.6)	794 (31.3)	794 (31.3)	794 (31.3)
F8,9	773 (30.4)	773 (30.4)	773 (30.4)	773 (30.4)	773 (30.4)	773 (30.4)
G	457.2 (18)	457.2 (18)	457.2 (18)	457.2 (18)	457.2 (18)	457.2 (18)



⁶ Dimension 'A' is maximum height clearance required, for lifting entire dome. Lifting dome sections in parts reduces amount of clearance needed.

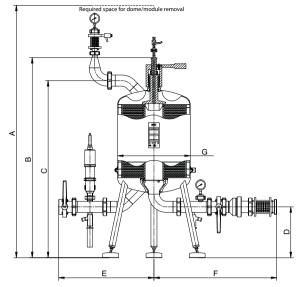


Figure 1: Dimensional information, 1 to 3-high housings

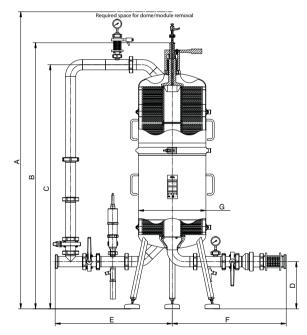


Figure 2: Dimensional information, 4 to 6-high housings

Volume and Weight¹⁰

	L-100	L-200	L-210	L-300	L-311	L-320	L-421	L-430	L-520	L-522	L-630	L-632
Volume L	60	102	102	145	145	145	194	194	232	232	282	282
(US gal)	(16)	(27)	(27)	(38)	(38)	(38)	(51)	(51)	(61)	(61)	(75)	(75)
Weight kg	84	93	100	102	116	109	140	133	144	151	154	161
	(185)	(205)	(221)	(225)	(256)	(240)	(309)	(293)	(318)	(333)	(340)	(355)

¹⁰ Volumes and weights include housing, pipework, standard accessories.

Standard Documentation¹¹

- Certificate of Conformity to Quality Standards
 Final Inspection Certificate
- Installation/Operating Manual (IOM)

Adjustable (leg height adjustment)

⁸ Indicated dimensions are for installations requiring DIN connections. For installations requiring clamp coupling connections, an optional DIN to clamp coupling adaptor is additionally available. See Optional Accessories. If adaptors are added to the inlet and outlet connections, add 85.3 mm (3.4 in) for each adaptor to the pipeline length.

⁹ Dimension includes optional pipeline sight glass, Subtract 162 mm (6.4 in) from this dimension for installations without sight glass.

¹¹ Additional documentation packages can be ordered. Please request PPD004BRONZ, PPD004SILVER, or PPD004GOLD.

SUPRApak Series

SUPRApak L Series-SA Filter Systems **Ordering Information**

This is a guide to the part numbering structure and possible options only. For availability of specific options, please contact Pall.

Part Number: SPL SA

Table 1

Example Part Number: SPLSA421TVA

Note: See bold reference codes in the tables.

Table 1

Code ¹²	Bowl Height and Configuration	Number of SUPRApak Modules
100	1-High Bowl	1
200	2-High Bowl	2
210	2-High Split Bowl	1 or 2
300	3-High Bowl	3
311	3-High Split Bowl	1, 2, or 3
320	3-High Split Bowl	1 or 3
421	4-High Split Bowl	1, 2, 3, or 4
430	4-High Split Bowl	1 or 4
520	5-High Split Bowl	3 or 5
522	5-High Split Bowl	1, 3, or 5
630	6-High Split Bowl	3 or 6
632	6-High Split Bowl	1, 3, 4, or 6

¹² For shortest possible lead times, please choose preferred housing options 100, 210, 311, 421, 522, or 632.

Optional Accessories

Part No.	Description	Details	
ACS1035AA	Sight Glass DN65	For filtrate piping	
25590-022613	Hot Fluid Core	1.4404 (AISI 316L SS)	
25590-0226-0113	Hot Fluid Core Extension Z1	1.4404 (AISI 316L SS)	
25590-0226-0213	Hot Fluid Core Extension Z2	1.4404 (AISI 316L SS)	
ACS1036AA	Hook Spanner DN10-20	Tool	
ACS1037AA	Hook Spanner DN25-100	Tool	
ACS1116AA	Maintenance Tool Kit	Hook spanners, adjustable torque wrench, torque unit tools	
ACS1034GM	Inlet/Outlet Adaptor (DN65 – 2 ½ inch clamp coupling)	Adaptor for piping adaption from DN to ISO 2852 clamp coupling connection	

 $^{^{13}}$ For hot fluid filtration (>40 °C/>104 °F) select Hot Fluid Core for the top module in the stack and add Hot Fluid Core Extension Z1 (1-high section) and/or Hot Fluid Core Extension Z2 (2-high section) as required. A 1-high housing will only require the Hot Fluid Core.



Figure 3: Stainless steel core for hot fluid filtration



Figure 4: Cutaway view of SUPRApak housing with SUPRApak modules

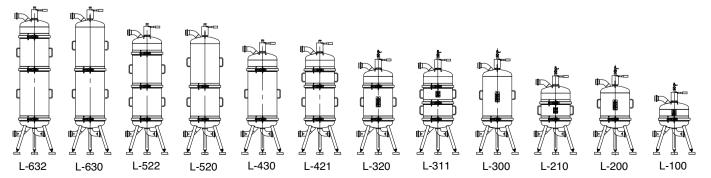


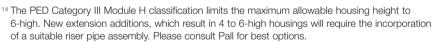
Figure 5: Single and split bowl designs offer flexibility. See Table 1.

SUPRApak Series

SUPRApak L Series-SA Filter Systems Ordering Information

Spare Parts

Part No.	Description	Details
ACS1038AA ^{14, 16}	Housing Z1 Extension	Extension piece only
ACS1030AM14,16	Housing Z1 Extension Kit	Extension piece, housing clamp, o-ring
ACS1031AM14,16	Housing Z2 Extension Kit	Extension piece, housing clamp, o-ring
ACS1032AM14,16	Housing Z3 Extension Kit	Extension piece, housing clamp, o-ring
ACS1054AA ¹⁵	Riser Pipe 1-High Extension Kit	1-high pipe extension, for 4 or 5-high housings only, when required
ACS1055AA ¹⁵	Riser Pipe 2-High Extension Kit	2-high pipe extension, for 4-high housings only, when required
ACS1033AM ¹⁶	Housing Closure Clamp Kit	Housing closure clamp, 1.4301 (AISI 304 SS) and o-ring, EPDM elastomer
ACS1039EM16	Housing O-Ring	EPDM elastomer
ACS0951AM	Pressure Gauge DN25	For feed fluid and filtrate piping
ACS1045AA	Sight glass DN25 and Vent DN6 Assembly	Kit including sight glass, feed fluid vent, pressure gauge
ACS1047CA	Butterfly Valve DN65	For feed fluid and filtrate piping
ACS1035AA	Sight Glass DN65	For filtrate piping
ACS1049AA	Non-Return Valve DN65	For filtrate piping
ACS1086EX	Safety Valve DN25/32	For feed fluid piping
ACS1050EA	DN65 Seal	EPDM elastomer, for piping
ACS1085AX	DN65 Seal Kit	EPDM elastomer kit, for butterfly valves
ACS1051EA	DN32 Seal	EPDM elastomer, for safety valve
ACS1052EA	DN25 Seal	EPDM elastomer, for pressure gauges
ACS1083EA	DN15 Seal Kit	EPDM elastomer kit, for drain valves
ACS1081EA	DN10 Seal	EPDM elastomer, for piping to filtrate vent
ACS1082EA	DN6 Seal Kit	EPDM elastomer kit, for feed fluid and filtrate vent valves
ACS1046AA	Vent Elbow DN65/DN25	For 1-3 high housings only
ACS1040AA	Torque Unit (vented)	Torque unit with filtrate vent
ACS1106EX	Torque Unit Rod Seal	EPDM elastomer
ACS1042AA	Torque Wrench	Torque unit spare part
ACS1043AA	Torque Unit Guide Bush	Torque unit spare part
ACS1044AA	Torque Unit Clamp Nut	Torque unit spare part
KCA69045	Circlip	Torque unit spare part



¹⁵ Order with Z1 or Z2 extension kits for 4 or 5-high housings, to complete riser pipe assembly.



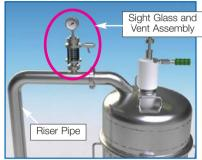


Figure 6a (top) and 6b (bottom): The sight glass and vent assembly, mounted on the feed fluid side of the housing, enables venting of the installation at its highest point, upsteam pressure measurement, and visualization of the feed fluid. The mounting configuration shown in Figure 6a is for 1 to 3-high housings, and the one in Figure 6b is for 4 to 6-high housings.

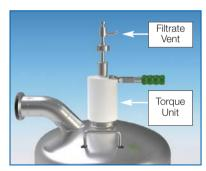


Figure 7: The torque unit is an external tensioning device with preset torque limit, which provides reliable and secure operation without bypass. The filtrate vent, mounted on the torque unit, enables release of air from the filtrate inside the module core.



Pall Food and Beverage

New York - USA

+1 516 484 3600 telephone

+1 866 905 7255 toll free

foodandbeverage@pall.com

Visit us on the Web at www.pall.com

Pall Corporation has offices and plants throughout the world. For Pall representatives in your area, please go to www.pall.com/contact

Please contact Pall Corporation to verify that the product conforms to your national legislation and/or regional regulatory requirements for water and food contact use.

Because of technological developments related to the products, systems, and/or services described herein, the data and procedures are subject to change without notice. Please consult your Pall representative or visit www.pall.com to verify that this information remains valid.

© Copyright 2016, Pall Corporation. Pall and SUPRApak are trademarks of Pall Coporation.

® Indicates a trademark registered in the USA. *Filtration. Separation. Solution.sm* is a service mark of Pall Corporation.

¹⁶ Please provide housing serial number when requesting these spare parts.