


# VFS Series Filter Housings



# **VFS Series**

# VFS Series Filter Housings **Technical Information**

### Description

VFS Series filter housings are specifically designed for venting applications in the food and beverage industry.

The in-line flow pattern of VFS housings ensures minimized pressure drop and user-friendly filter cartridge change-outs. They can be equipped with a variety of air/gas filter cartridges to address the various needs of the industry, efficiently protecting product and processes from airborne contamination.

### **Features and Benefits**

Simplified design,

Optimized flow dynamics

- Convenient configuration, easy to install on containers and tanks
- Minimized pressure drop for lower cost of ownership

Fully self-draining

 Sanitary design, ease of use, satisfying standard F&B requirements

Simple bowl closure system

 Operator-friendly handling during change-outs and maintenance

Variety of sizes and connection styles

Choice and convenience for easy assembly

### **Specifications**

Component	Description
Maximum Operating Temperature 1,2	120°C (248°F)
Materials of Construction	Wetted parts 1.4301 (AISI 304 stainless steel)
Surface Finish	E1 Design: ≤ 2.0 micron Ra (≤79 Ra microinches)  BE Design: ≤ 0.4 micron Ra (≤16 Ra microinches)
Connections <sup>3</sup>	DIN 11851  Clamp coupling – IDF ferrule
Filter Cartridge Compatibility <sup>4</sup>	Pall Code 2 or Code 7 single open-end

- <sup>1</sup> Maximum operating pressure and temperature ratings are vessel ratings only. Safe operation will also depend on filter element and seal use. For compatibility details, please contact Pall.
- <sup>2</sup> For applications requiring in-line steam sterilization, please contact Pall for suitable housing series to use.
- <sup>3</sup> For other connection types, please contact Pall.
- <sup>4</sup> Refer to Pall Food and Beverage filter element literature for additional guidelines on use.



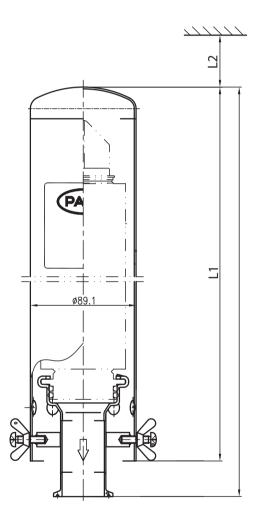
### **VFS Series Filter Housings**

# **Technical Information**

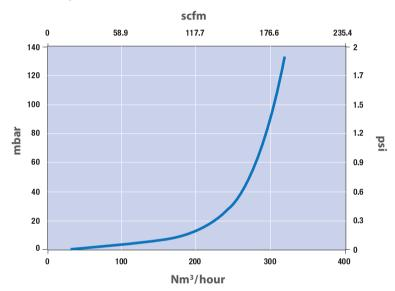
### Nominal Dimensions in mm (inches) -

For specific dimensions and other connection types, please contact Pall.

Code	Cartridge height	L1 Bowl height	L2 Clearance height	L3 – Clamp coupling	L3 - DIN connection
05	127 (5)	280 (11.0)	280 (11.0)	310 (12.2)	330 (13.0)
1	254 (10)	400 (15.7)	400 (15.7)	430 (16.9)	400 (15.7)
2	508 (20)	650 (25.6)	650 (25.6)	680 (26.8)	700 (27.6)
3	762 (30)	895 (35.2)	895 (35.2)	925 (36.4)	945 (37.2)



# Typical Air Flow Rates / Pressure Drop Characteristics<sup>5</sup> At Atmospheric Vent Conditions



<sup>&</sup>lt;sup>5</sup> The in-line design of the Pall VFS series vent housing ensures exceptionally low pressure drop. Pall recommends using the gas filter cartridge pressure drop when calculating the system pressure drop with maximum gas flow capacity under actual conditions. For proper vent sizing, especially in the case of pressure or vacuum-sensitive vessels, please contact Pall. Installation of appropriate rupture discs is highly recommended.

### Volume and Weight

		Weig	Weight kg (lb)		
Code	Volume L (US Gal)	L2 - Clamp coupling	L2-DIN connection		
05	1.7 (0.45)	1.8 (3.97)	2.5 (5.51)		
1	2.4 (0.63)	2.2 (4.85)	3.0 (6.61)		
2	3.8 (1.00)	3.1 (6.83)	3.8 (8.38)		
3	5.0 (1.32)	3.8 (8.38)	4.6 (10.14)		

# **VFS Series**

# **VFS Series Filter Housings Ordering Information**

This is a guide to the part numbering structure and possible options only. For availability of specific options, please contact Pall.

Part Number: VFS 01 G7 Table 2 Table 2 Table 2

Example Part Number: VFS 011G731E1

### Table 1: Cartridge Height

Code	Height
05	127 mm (5")
1	254 mm (10")
2	508 mm (20")
3	762 mm (30")

### Table 2: Connection to Vessel

Code	Description
23	Clamp coupling 1.5" – IDF
31	Clamp coupling 2.0" - IDF
NW50	NW50 DIN 11851 (male)
SNW50	NW50 DIN 11851 (female)

#### Table 3: Surface Finish

Code	Description
E1	≤ 2.0 μm Ra (←79 Ra μinches)
BE	≤ 0.4 µm Ra (≤16 Ra µinches)



### Pall Food and Beverage

New York - USA +1 516 484 3600

telephone +1 866 905 7255 toll free

foodandbeverage@pall.com

### Visit us on the Web at www.pall.com/foodandbev

Pall Corporation has offices and plants throughout the world. For Pall representatives in your area, please go to www.pall.com/contact

Please contact Pall Corporation to verify that the product conforms to your national legislation and/or regional regulatory requirements for water and food contact use.

Because of technological developments related to the products, systems, and/or services described herein, the data and procedures are subject to change without notice. Please consult your Pall representative or visit www.pall.com to verify that this information remains valid.

© Copyright 2014, Pall Corporation. Pall and PALL are trademarks of Pall Coporation.

® Indicates a trademark registered in the USA. Filtration. Separation. Solution.sm is a service mark