

## **UH209**

# UH209 Series Filters ULTIPLEAT® SRT HIGH PRESSURE FILTERS Port Size ¾" and 1"



## **UH209**

#### **UH209 Series Filters**

## HIGH PRESSURE FILTERS Technical Information

#### **Features**

- Patented Ultipleat (laid-over pleat) filter medium pack
- Coreless, cageless element configuration
- Pall Stress-Resistant Technology (SRT) Media
- In-to-out filter element flow path
- Flows to 110 L/min (30 US gpm)
- Pressures to 350 bar (5075 psi)
- Port size 3/4" and 1"

## Notes and Specifications Filter Housing

- Maximum Working Pressure: 350 bar (5075 psi)
- Rated Fatigue Pressure:

   0-300 bar (4350 psi) per NFPA
   T2.06.01R2-2001 CAT C/90/\*
   (1 million cycles), verified by testing at 0-353 bar (5120 psi) for 1 million cycles.
   Contact Pall for applications with higher pressures at lower cycles
- Typical Burst Pressure: 1050 bar (15,225 psi)
- Fluid Compatibility:

Compatible with all petroleum oils, water glycols, water-oil emulsions and most synthetic hydraulic and lubrication fluids

Temperature Range:

Fluorocarbon Seals: -29 °C to 120 °C (-20 °F to 250 °F) 60 °C (140 °F) maximum in HWCF or water glycol fluids

- Bypass Valve Setting: 4.5 bard (65 psid)
- Indicator Pressure Setting: 3.5 bard (50 psid)
- Materials of Construction:

Head: Ductile Cast Iron Tube: Carbon steel

#### **Filter Element**

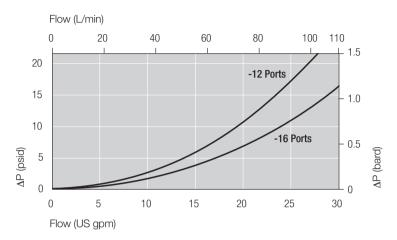
- Filter Element Burst Pressure: 10 bard (150 psid)
- Ultipleat SRT Element Construction: Inorganic fibers impregnated and bonded with epoxy resins. Polymer endcaps. Anti-static media design

The equipment has been assessed in accordance with the guidelines laid down in The European Pressure Directive 97/23/EC and has been classified within Sound Engineering Practice S.E.P. Suitable for use with Group 2 fluids only. Consult Sales for other fluid gas group suitability.

#### **Pressure Drop Information**

#### Housing pressure drop using fluid with 0.9 S.G.

Housing pressure drop is directly proportional to specific gravity.



#### **Element Pressure Drop**

Multiply actual flow rate times factor in table below to determine pressure drop with fluid at 32 cSt (150 SUS), 0.9 S.G. Correct for other fluids by multiplying new viscosity in cSt/32 (SUS/150) x new S.G./0.9. Note: factors are per 1000 L/min and per 1 US gpm.

#### 209 Series Filter Elements — bard/1000 L/min (psid/US gpm)

Length Code	AZ	AP	AN	AS	AT
03	34.75 (1.904)	13.92 (0.763)	10.62 (0.582)	9.00 (0.493)	7.67 (0.420)
07	15.69 (0.860)	6.29 (0.345)	4.79 (0.262)	4.06 (0.222)	3.46 (0.190)

#### Sample $\Delta P$ calculation

UH209 Series 7" length housing with C16 (1" BSP) threaded ports using AN grade media. Operating conditions 50 L/min flow rate using a hydraulic fluid of 50 cSt and specific gravity (s.g.) 1.2.

#### Total Filter △P

- =  $\Delta P$  housing +  $\Delta P$  element
- $= (0.2 \times 1.2/0.9)$  bard (housing)
- + ((50 x 4.79/1000) x 50/32 x 1.2/0.9) bard element)
- = 0.24 bard (housing) + 0.50 bard (element)
- = 0.74 bard (11.2 psid)

#### **UH209 Series Filters**

## **Ordering Information**

#### For new installations, select one complete part number from each section below

#### Section 1

#### **Housing P/N:**

Note: Pall Ultipleat SRT filter housings are supplied without filter elements or warning devices fitted. Never operate the filter unless a filter element is fitted and all warning device ports are sealed.

#### Seal Kit P/N:

**Table 1: Housing Port Options** 

Code	Port
A12	3/4" SAE J514 straight thread
A16	1" SAE J514 straight thread
C12	3/4" BSP ISO 228 threads
C16	1" BSP ISO 228 threads

#### **UH 209 H ZG**1

Note: Z indicates fluorocarbon seals are standard. Other options are available; contact Pall. The suffix '1' at the end of the Housing P/N designates an indicator port, fitted with a plastic shipping plug.

#### **UH 209 SKZ**

\*Other seal material options are available; Contact Pall.

**Table 2: Housing Length Options** 

Code	Length (in)*
03	3
07	7

<sup>\*</sup> Nominal length

#### Section 2

#### **Element P/N:**

**Table 1: Filter Element Options** 

Code	$\beta_X(c) \ge 1000$ based on ISO 16889	CST Rating*
AZ	3	08/04/01
AP	5	12/07/02
AN	7	15/11/04
AS	12	16/13/04
AT	22	17/15/08

<sup>\*</sup> CST: Cyclic Stabilization Test to determine filter rating under stress conditions, based on SAE ARP4205

#### **UE 209**





Z

Note: Z indicates fluorocarbon seals are standard. Other options are available; contact Pall.

Table 2: Filter Element Length Options

Code	Length (in)*
03	3
07	7

<sup>\*</sup> Nominal length

#### Section 3

#### Differential Pressure Indicator P/N:

Table 1: Differential Pressure Indicator Options\*

10010 11	Billorofilia i roccaro filaloator optiono		
Code	Indicator	'H' Dim.	
778NZ	'P' type Visual indicator with thermal lockout	21mm (0.83in)	
860MZ	'D' type Visual indicator with no thermal lockout	21mm (0.83in)	
861CZ	'L' type Electrical switch (SPDT) with 6" leads	38mm (1.50in)	
861CZ	'M' type Electrical switch (SPDT) with DIN43650 connector and matching cap	78mm (3.07in)	
861CZ	'R' type Electrical switch (SPDT) and neon light indicator with DIN43650 connector and cap	89mm (3.50in)	
771BZ	'S' type Electrical switch (SPDT) with 3-pin MS connector	57mm (2.24in)	

<sup>\*</sup> Other options available on application.

#### RC









Note: Z indicates fluorocarbon seals are standard. Other options are available; contact Pall.

Table 2: Differential Pressure Indicator Material

Code	Pressure Setting
Omit	Aluminium Alloy Indicator: use at operating pressures < 200 bard (3000 psid)
SS	Stainless Steel Indicator: use at operating pressures > 200 bard (3000 psid)

<sup>\*</sup> Other setting options are available; contact Pall.

'M' & 'R'-Type Table 3:

	Indicator Codes			
Code	Option			
YM	'M' option			
YR	'R' option			

<sup>\*</sup> Use only if 'R' or 'M' Indicator is selected from Table 1

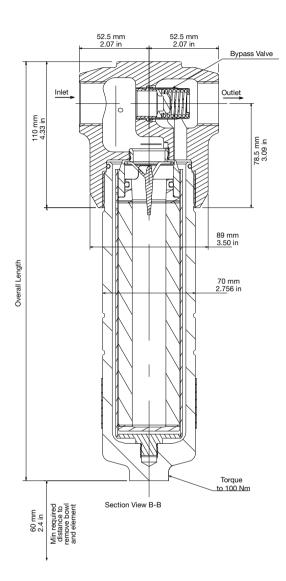
Table 4: 'R' Indicator Options

The state of the s		
Code	Option	
110AC	110V AC	
220AC	220V AC	
24DC	24V DC	
	Code 110AC 220AC	

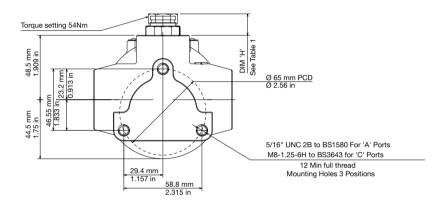
Use only if 'R'Indicator is selected

#### **UH209 Series Filters**

## HIGH PRESSURE FILTERS Technical Information



Length Code		Overall Length mm (in)	Element Removal Clearance mm (in)	Empty Weight kg (lb)
	03	225 (8.9)	60 (2.4)	5.3 (11.7)
	07	316 (12.4)	60 (2.4)	6.3 (13.9)





#### Pall Industrial Manufacturing

25 Harbor Park Drive
Port Washington, NY 11050
+1 516 484 3600 telephone
+1 800 289 7255 toll free US

Portsmouth-UK +44 (0)23 9230 3303 telephone +44 (0)23 9230 2507 fax

#### Visit us on the Web at www.pall.com

Pall Corporation has offices and plants throughout the world. For Pall representatives in your area, please go to www.pall.com/contact

Because of technological developments related to the products, systems, and/or services described herein, the data and procedures are subject to change without notice. Please consult your Pall representative or visit www.pall.com to verify that this information remains valid. Products in this document may be covered by one or more of the following patent numbers: EP 667,800; EP 982,061; EP 1,380,331; EP 1 656 193; US 5,543,047; US 5,690,765; US 5,725,784; US 6,113,784; US 7,083,564; US 7,318,800.

© Copyright 2009, Pall Corporation. Pall, PALL, and Ultipleat are trademarks of Pall Corporation. ® Indicates a trademark registered in the USA. *Filtration. Separation. Solution.sm* is a service mark of Pall Corporation.

Printed in the UK.