

XpressKleen[™] G2 filters XpressKleen[™] G2 KC Assemblies (5 nm)

Description

The XpressKleen G2 XP 5 nm filter represents a significant advance in the development of microporous PTFE membranes to meet the severe contamination control challenges that exist below the 14 nm manufacturing node. Pall Corporation's material science team of scientists and engineers has created a new filter morphology unlike current designs using newly developed proprietary PTFE membrane manufacturing technology.

The revolutionary design provides unparalleled control of critical size particles greater than 5 nm combined with a new standard of device cleanliness and purity that guarantees less than 500 ppt of total metal ion extractables per single length filter¹. Proprietary advanced cleaning methods produce a filter with ultra-low levels of organics, NVR, and transient surface borne particles.

Every aspect of the XpressKleen XP 5 nm filter, from the PTFE resin to the final package, is designed, controlled, and manufactured to deliver unparalleled and elevated performance that is consistent, repeatable, and a new standard in sub 7 nm particle retention.

The unique combination of low differential pressure and measured retention at 5 nm makes the filter suitable for use from the point of supply (POS) to the point of process (POP), in bulk delivery, recirculating batch filtration, and in single wafer applications. The XpressKleen 5 nm filter is an integral part of a contamination control system that enables particle and purity defect levels needed for 10 nm and finer manufacturing.

The nondewetting XpressKleen G2 filter is qualified for use in aggressive high temperature cleaning chemistries like SPM, H_3PO_4 ; concentrated chemicals like NH₄OH, HCl, H_2SO_4 , H_2O_2 ; IPA and other solvents; high ppm DIO₃, and aqueous chemistries such as SC1 and SC2.

- Low extractables < 500 ppt total of 19 elements < 0.1 ppb (Ni), < 0.2 ppb (Cu)
- > 20nm particle rinse up control in UPW
- TOC control
- 100% prewetted shipment with ultrapure water package
- High flow rates
- G2 KC assembly available with downstream venting
- Disposable filter unit with filter cartridge integrally sealed in housing
- Sealed assembly for safer handling and faster changeout
- 100% integrity tested



KleenChange (KC) (downstream venting)



G2 Cartridge

Specifications

Materials of Construction²

Parts	Material
Filter Medium	Surface-modified PTFE
Media Support	PTFE / PFA
Core, cage and end caps	PFA
Housing	PFA
O-ring options ³	FEP-encapsulated fluoroelastomer

² All perfluoropolymer materials made without PFOA.

³ Consult factory for other options.

¹ Total metal concentrations of 19 elements for KC Assemblies: Al, Ba, B, K, Na, Fe, Li, Mg, Mn, Pb, Sn, Ti, Zn, Ni, Cu, Cr, Co, Ca, Ag. Consult factory for details.

Removal Ratings and Operating Conditions

Kleen-Change® (KC)

Removal Ratings	5 nm	
Media Code	XP5	
Filter Area	2.8 m ²	
Flow	Inline, L-flow, T-flow	
Metallic extractables ⁴	< 500 ppt ⁴	
тос	< 0.5 ppb ⁵	
Particle rinse up control	< 10 pc/ml > 20 nm ⁵	
Resistivity	18 megohm in < 30 min @ 10 Lpm flush	
Maximum Operating Temperature	185 °C / 365 °F	
Maximum Operating Pressure	0.49 MPaG (71 psig) @25°C (77°F) 0.39 MPaG (56.6 psig) @60°C (140°F) 0.34 MPaG (49.3 psig) @90°C (194°F) 0.20 MPaG (29.0 psig) @120°C (248°F) 0.15 MPaG (21.8 psig) @120°C (302°F) 0.12 MPaG (17.4 psig) @185°C (365°F)	

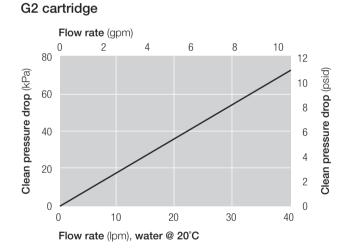
Cartridge

ourmage		
Removal Ra	atings	5 nm
Media Code	е	XP5
Filter Area	ABFG1	2.8 m ²
Metallic ext	ractables ⁴	< 1 ppb ⁴
тос		< 0.5 ppb ⁵
Particle rinse	up control	< 10 pc/ml > 20 nm ⁵
Resistivity		18 megohm in < 30 min @ 10 Lpm flush
Maximum O Temperature		185 °C / 365 °F
Maximum differential pressure		0.59 MPaG (85.6 psig) @ 50°C (120°F)

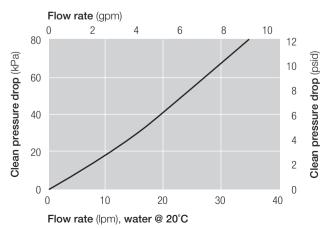
⁴ 19 elements, consult factory for test conditions

⁵ After 40 min UPW flush @ 10 Lpm

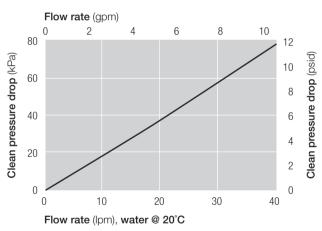
Pressure Drop vs. Liquid Flow Rate⁶



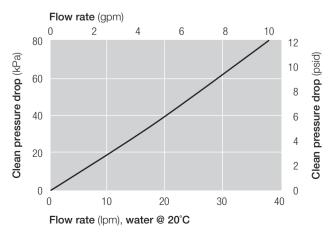
3/4" KC (L-flow, T-flow)



1" KC (In-line, T-flow)







⁶ For liquids with viscosity differing from water, multiply the pressure drop by the viscosity in centipoise.

XpressKleen G2 KC Assemblies



Table 1	
Code	Downstream vent
G	N/A
V	Available

Table 2	
Code	Flow
Т	T-flow
Ν	In-line
L	L-flow

5

Table 3

Code	Removal rating
5	5 nm

Table 4

Code Inlet/Outlet		Vent/Drain		Turne
Code	Iniet/Outlet	Head end	Bowl end	Туре
12	¾ in male	½ in male	½ in male	T-flow/L-flow
12	¾ in male	½ in male	½ in female	DV type
12	¾ in male	¾ in male	¾ in male	In-line
124	¾ in male	1/4 in male	1/4 in male	In-line
128	¾ in male	½ in male	½ in male	DV type
13	¾ in female	½ in female	½ in female	T-flow
16	1 in male	½ in male	½ in male	T-flow
16	1 in male	½ in male	½ in female	DV type
16	1 in male	¾ in male	¾ in male	In-line
164	1 in male	1/4 in male	1/4 in male	In-line
168	1 in male	½ in male	½ in male	DV type
17	1 in female	½ in female	½ in female	In-line

Table 5⁷

Code	Connections
1	20 series Flowell [®]
2	Super Pillar type ⁹
51	Flare style
6	FinalLock ¹⁰
71	Super Pillar 300 P series
72	Super Pillar 300 P series L type
8	60 series Flowell
9	11CR series Flowell

 7 Disposable capsules are not available with every option. (Refer to codes for options.) Contact your local Pall representative for option availability.

 $^{\rm s}$ Flowell is a trademark of Flowell Corporation.

⁹ Super Pillar is a trademark of Nippon Pillar Packing Co., Ltd.

¹⁰ FinalLock is a trademark of Kurabo Industries Ltd.

DV : Downstream Venting

XpressKleen G2 Filter¹¹



Table 1

Code	Length (Nominal)	
Code	Inch	mm
1	10	225
2	20	468

Table 2

Code	Removal rating
5	5 nm

Table 3

Code	O-ring material
H1	FEP-encapsulated fluoroelastomer
H11	Kalrez ¹²
H35	Perfrez ¹³

¹¹ Cartridges are shipped prewet as standard.

¹² Kalrez is a trademark of DuPont Performance Elastomers.

¹³ Perfrez is a trademark of Applied Seals North America, Inc.



Pall Corporation

Microelectronics

25 Harbor Park Drive Port Washington, NY 11050 +1 516 484 3600 telephone +1 800 360 7255 toll free US microelectronics@pall.com

Nihon Pall Ltd.

6-5-1, Nishishinjuku, Shinjuku-ku Tokyo 163-1325 Japan +81 3 6901 5700 telephone +81 3 5322 2109 fax

Visit us on the Web at www.pall.com/micro

Pall Corporation has offices and plants throughout the world. For Pall representatives in your area, please go to www.pall.com/contact.

Because of technological developments related to the products, systems, and/or services described herein, the data and procedures are subject to change without notice. Please consult your Pall representative or visit www.pall.com to verify that this information remains valid. Products in this document may be covered by one or more of the following patent numbers: US 5,543,047; US 5,690,765; US 6,113,784; US 7,083,564; US 7,318,800; EP 0 982 061; EP 0 667 800; EP 1 380 331.

© Copyright 2016, Pall Corporation. Pall, (ALL), Kleen-Change, and XpressKleen are trademarks of Pall Corporation.

Indicates a trademark registered in the USA. *Filtration. Separation. Solution.*, ENABLING A GREENER FUTURE, and Me-Kleen are service marks of Pall Corporation.

Filtration. Separation. Solution.sm