



FLUID DYNAMICS®

SYSTEMS

OVER 2000 SYSTEMS WORLDWIDE

Since Fluid Dynamics introduced our first Continuous Polymer
Filter (CPF®) System in 1971,
we have consistently met the
challenging needs of the
synthetic fiber, film and resin
industries with the most advanced
technology in porous metal
filtration. Today, there are over
2,000 Fluid Dynamics filter
systems in operation, including
the largest complete polymer
system ever produced.

Acrylics
Aramids
Cellulosics
Fluoropolymers
Polyacrylonitrile
Polyamides
Polycarbonate
Polycarbonate
Polyester
Polyethylene
Polypropylene
Polystyrene
Polysulfone
Urethanes

Specialists At Fluid Dynamics, we design and manufacture all critical

components of our filtration systems – from the heat exchangers, filter housings, valves and elements, to the microscopic fibers used in our DYNALLOY® sintered metal fiber filter media. As the only company in the world with this degree of vertical

From Top To Bottom

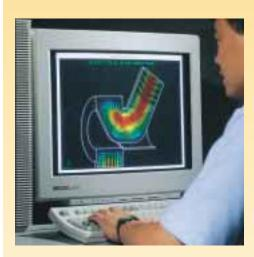
integration in porous metal

filter systems, we have unique insight into the ever-changing and increasing demands on the industry. And, by designing every component in-house, we have the ability to adapt quickly and customize products to meet new requirements.

For more than 35 years, Fluid Dynamics has been the undisputed leader in polymer filtration, providing products that perform under the most stringent requirements in the industry. Today, we strive to continue that tradition on a daily basis, designing and building to ISO 9001/QS 9000 standards in our modern 275,000 ft² manufacturing facility.



With the most technologically advanced flow modeling capabilities in the industry, Fluid Dynamics' engineers can analyze the flow properties of key components in a filter system. By identifying the most subtle design enhancements, we can optimize the performance of new and existing systems.



Bottom Line Results

Reduced fiber breaks Increased spin pack life Reduced film tears and inclusions Improved end product quality Increased throughput Increased process reliability Reduced down time and maintenance Protection of critical line components

Call Fluid Dynamics for a comprehensive economic analysis of your filtration systems, with recommendations on how to increase process efficiency and product quality.

Fluid Dynamics offers a complete line of filter system designs for critical applications including high performance and thin-gauge films, micro denier and high-tenacity fiber, and engineered thermoplastics. From in-line units to fully-automated duplex systems for continuous processes, Fluid Dynamics' proven system technologies provide unequaled benefits to your product and bottom line.

The CPF Process Reduces Downtime

All Fluid Dynamics CPF Systems, both Model 100 and 200 series, operate using parallel filter circuits that permit continuous, uninterrupted process filtration.

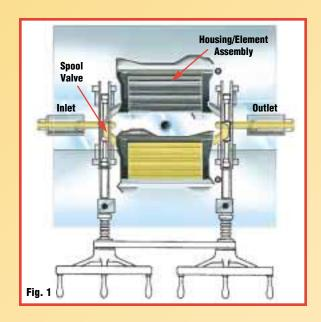
In operation, one filter housing/element assembly is on-stream until a predetermined differential pressure is reached (Fig. 1). Then, by operating the two handwheels, the spool valves are repositioned, in proper sequence, to progressively close off flow to the housing containing the "dirty" filter elements, and divert flow to the off-stream housing containing the clean filter elements (Fig. 2). Vent valves are incorporated to purge the air during the filling of the off-stream housing to maintain balanced system pressure and prevent entrainment of air in the process stream. Upon completion of the changeover sequence (Fig. 3), the "dirty" housing/element assembly is removed and replaced with a clean assembly.

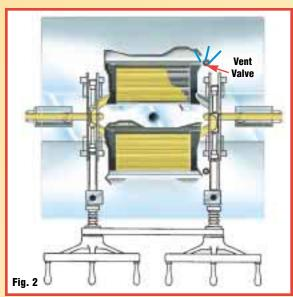


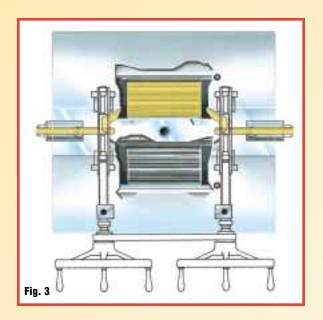
Our CPF systems are designed for ease of operation and maintenance, and they eliminate the need for breaking heating connections and disassembling interconnecting piping during filter housing changes. As a result, CPF housing changes can be completed in less than 30 minutes. Furthermore, all components in our CPF systems are field serviceable by trained technicians.

Custom systems may be designed for specific applications requiring enhanced flow properties.

All CPF systems are designed to offer safe, dependable and uniform heating.





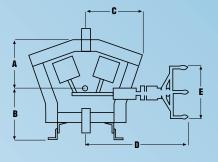


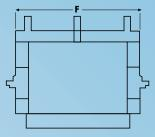
Model 100 Series CPF Systems

Our CPF Model 100 series are standard horizontal systems with a compact design, ideal for applications with low flow rates and/or limited space. The valves are operated manually and can provide a smooth, "bumpless" changeover, with no disruption to the down-stream process.









MODEL 100 DIMENSIONS (mm)							
	<u>110</u>	<u>120</u>	<u>130</u>	<u>135</u>	<u>140</u>		
A	324	334	324	324	508		
В	339	345	355	355	424		
C	362	381	381	381	546		
D	635	762	762	762	775		
E	356	356	356	356	356		
F	610	826	826	1207	1092		

DESIGN CRITERIA

System Pressure: to 345 bar System Temperature: to 330 $^{\circ}$ C

Differential Pressure: to 210 bar depending

on element configuration

Heating: liquid, vapor or electric

CONNECTIONS

Process: Butt weld standard.

Clamp or flange style available.

Heating: Butt weld standard.

Flange style available.

MATERIALS OF CONSTRUCTION

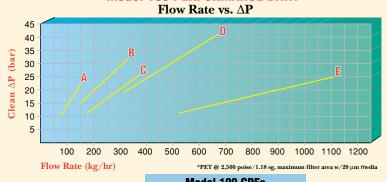
Valve Bodies: Type 304 stainless steel Filter Housings: Type 17-4 PH stainless steel

Seats & Gaskets: Aluminum

Packings: RYTON® standard (others available)
Heat Exchanger: Carbon steel, double wall construction
(liquid or vapor) Aluminum (electric)
Insulation: High temperature fiberglass blanket with

non-stick outer covering standard (Stainless steel cover available)

Model 100 PERFORMANCE DATA*



<u>Midael Iuu GPFS</u>					
System		Filter Area	Valve Bore		
A	110	0.5 m^2	27 mm		
В	120	1.1 m ²	27 mm		
C	130	1.1 m^2	38 mm		
D	135	2.2 m^2	38 mm		
Ε	140	3.5 m^2	58 mm		

Model 200 Series CPF Systems

Our CPF Model 200 series are large, vertical systems designed for applications with special requirements and/or high flow rates. They are available configured for manual operation, or in fully automated, computer-controlled designs. With the complete computer-controlled valve package, the Model 200 ensures consistently smooth, "bumpless" changeovers, and significantly reduces operator error and safety risks.

DESIGN CRITERIA

System Pressure: to 345 bar System Temperature: to 330°C

Differential Pressure: to 210 bar depending

on element configuration

Heating: liquid, vapor or electric

CONNECTIONS

Process: Butt weld standard

Clamp or flange style available

Heating: Butt weld standard

Flange style available Complete heating manifolds available

MATERIALS OF CONSTRUCTION

Type 17-4 or 304 Valve Bodies:

stainless steel

Filter Housings: Type 17-4 or 304

stainless steel

Seats: Aluminum

Housing Seals: Stainless steel o-ring

Ryton standard Packings: (Others available)

Heat Exchanger: Carbon steel, double

wall construction (liquid or vapor)

aluminum (electric)

Insulation: High temperature (option)

fiberglass blanket with non-stick outer

230 - 10940

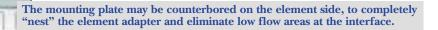
240 - 13250

250 - 18756

covering Stainless steel

HOUSINGS ARE DESIGNED TO ASME CODE AND MAY BE

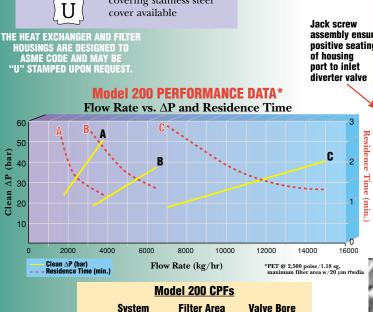
In Model 200 CPF systems, the filter housing and heat exchanger together form a simple, self-aligning mechanism that enables the removal and installation of the filter housing in less than 30 minutes.



Element tube bundle is computer modeled to ensure optimal flow distribution minimum pressure drop and maximum on-stream life

Asbestos-free glass fiber insulation custom fitted to prevent system heat loss (option)

assembly ensures positive seating of housing port to inlet diverter valve



11.5 m²

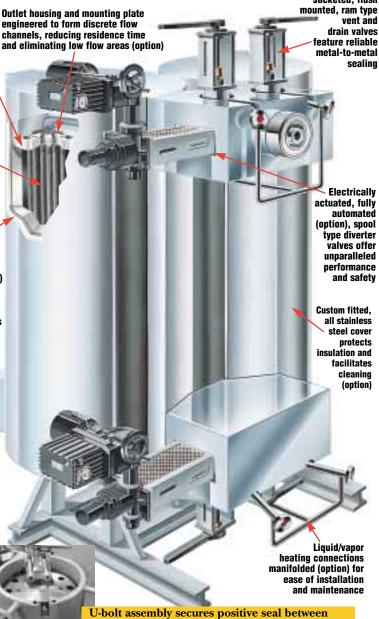
20.0 m²

 45.0 m^2

58 mm

80 mm

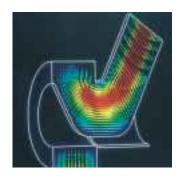
103 mm



outlet housing port and outlet diverter valve

Spool-Type Diverter ValvesFor Smooth, Bumpless Changeovers

Fluid Dynamics' CPF systems incorporate specially designed spool type diverter valves, known for their exceptional dependability and reliability. The pressure balanced spool design operates smoothly and consistently with minimal force.



Contoured Spool Valves



Our latest development in valve design is our contoured spool valve. Developed with state-ofthe-art computer modeling technology, the

> contoured spool valve is designed for applications in which optimal flow properties are critical. The unique spool contour creates a distinct flow pattern resulting in optimum residence time distribution and no low flow areas.

In-Line Filters

For Batch Processes

Fluid Dynamics' in-line filter systems incorporate a single filter housing for batch processes in which continuous operation is not required.

The systems are custom designed for specific application pressure, flow, and temperature requirements. The filter housing is designed for optimal flow properties and is available in vertical (Model 200 type),

horizontal (Model 100 type), and straight-through designs.



Filter Elements

Reusable, Cleanable & Dependable

At Fluid Dynamics, we offer a complete line of filter elements that incorporate our own specially formulated Dynalloy sintered metal fiber media and Dynamesh, precision woven wire cloth. Available in removal ratings from 1 µm to over 400 µm, our elements are engineered for optimum performance and specially designed for the demanding needs of the polymer industry.

Training & Service

Support You Can Count On

Fluid Dynamics will be there to support you to ensure that your system performs to your exacting standards. Our trained service team is available to assist you with system installation and start-up. We will also provide comprehensive training for your production personnel. And, should you need additional help, we offer an affordable range of maintenance and service contracts, providing 24-hour field service and technical assistance through our many worldwide locations.

North America

2118 Greenspring Drive Timonium, Maryland 21093 United States of America 1 410 252-0800 Telephone: Facsimile: 1 410 560-2857

Latin America - S. Africa

1320 South Dixie Highway, Suite 871 Coral Gables, Florida 33146 United States of America Telephone: 1 305 662-2557 Facsimile: 1 305 662-2489

France

ZAC de Chassagne BP12 69360 Ternay France

Telephone: 33 472 248080 Facsimile: 33 472 248181

Fluid Dynamics specializes in cleanable, porous metal filtration products for demanding processes with high temperature and high pressure requirements. From the microscopically-fine fiber used in its Dynalloy metal fiber media to complete filtration systems, Fluid Dynamics is the world leader in porous metal filtration technology.

United Kingdom

Bromyard Road Industrial Estate Ledbury Herefordshire HR8 1LG **England**

Telephone: 44 1531 635228 Facsimile: 44 1531 634207

Italy

Piazza De Angeli, 3 20146 Milano Italy

Telephone: 39 02 4381271 Facsimile: 39 02 438127370

Germany

Planiger Straße 137 D-55543 Bad Kreuznach

Germany

49 671 7962952 Telephone: Facsimile: 49 671 7962955

Japan - Korea

Miyamasu O.N. Building 5th Floor 1-15-8 Shibuya Shibuya-ku Tokyo 150-0002 Japan

Telephone: 81 3 5485 6121 Facsimile: 81 3 5485 5669

Asia

Menara Imperium, 20th Floor Metropolitan Kuningan Super Blok Kav. 1 Jl. H.R. Rasuna Said, Kuningan Jakarta - 12980 Indonesia

Telephone: 62 21 8379 5442 62 21 8379 2549 Facsimile:







FILTERITE, FLUID DYNAMICS, CMF, and DYNALLOY are registered trademarks of Pall Corporation. DYNAMESH is a trademark of Pall Corporation. HASTELLOY is a registered trademark of Haynes International, Inc. INCONEL and MONEL are registered trademarks of Inco Group of Companies. NITRONIC is a registered trademark of Crucible Materials Corporation.

© 2002 Pall Corporation • All Rights Reserved • Printed In USA • 7/02 • 5M Bulletin No. FLD-4001-B

RYTON is a registered trademark of Phillips Petroleum Company.



Fluid Dynamics Division 1750 Filter Drive Deland, FL 32724-2045

386.822.8000 phone 386.822.8040 fax www.pall.com website