

AthalonTM maximum-life filters deliver the highest level of sustained fluid system protection, across all applications, regardless of severity. Featuring an industry leading Beta_{X(C)} = 2000^{*} filter efficiency; the highest rated filter performance available today.

(* per ISO 16889)

Notes and Specifications Filter Housing

- Flows to 230 L/min (60 US gpm)
- Pressures to 414 bar (6000 psi)
- Port Size 1¼"
- Rated Fatigue Pressure:

0-240 bar (3500 psi) per NFPA T2.06.01R2-2001 CAT C/90/*(1 million cycles), verified by testing at 0-280 bar (4050 psi) for 1 million cycles. Contact Pall for applications with higher pressures at lower cycles.

Filter Element Burst Pressure:

10 bard (150 psid)

Fluid Compatibility:

Compatible with all petroleum oils and most water glycols, water-oil emulsions, and synthetic hydraulic and lubrication fluids

Temperature Range:

Fluorocarbon Seals: -29 °C to 120 °C (-20 °F to 248 °F) 60 °C (140 °F) maximum in HWCF or water glycol fluids

Bypass Valve Setting:

4.5 bard (65 psid)

Indicator Pressure Setting:
3.5 bard (50 psid)

Materials of Construction:

Head and Cover: Ductile Cast Iron Tube: Carbon steel

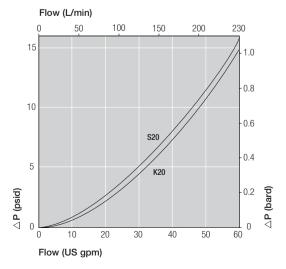
• Filter Element :

Inorganic fibers impregnated and bonded with epoxy resins. Polymer endcaps. Anti-static media design

Pressure Drop Information

Housing pressure drop using fluid with 0.9 S.G.

Housing pressure drop is directly proportional to specific gravity.



New: UH210 Series

Athalon™ High Pressure Manifold Mount Filters

- Keeps fluids the cleanest, longest, for the greatest value
- Provides consistent, reliable, protection of system components over the full service life of the filter element
- Rapidly achieves and sustains required fluid system cleanliness
- Delivers maximum filter capacity in the smallest footprint
- Prevents electrostatic discharge from damaging your filter and degrading your fluid

Features

- Patented Ultipleat (laid-over pleat) filter medium pack
- Pall Stress-Resistant Technology (SRT) Media
- Coreless filter element configuration
- Low clean pressure drop for low energy operation



UH210 Series manifold mount filter housing

Element Pressure Drop

210 Series Filter Elements - bard/1000 L/min (psid/US gpm)

Length Code	AZ	AP	AN	AS	AT
04	20.07 (1.102)	8.51 (0.467)	5.72 (0.314)	3.55 (0.195)	2.69 (0.029)
08	9.93 (0.545)	4.21 (0.231)	2.83 (0.155)	1.76 (0.096)	1.33 (0.073)
13	5.95 (0.327)	2.52 (0.139)	1.70 (0.093)	1.05 (0.058)	0.80 (0.044)
20	3.95 (0.217)	1.68 (0.092)	1.13 (0.062)	0.70 (0.038)	0.53 (0.029)

Multiply actual flow rate times factor in table below to determine pressure drop with fluid at 32 cSt (150 SUS), 0.9 S.G. Correct for other fluids by multiplying new viscosity in cSt/32 (SUS/150) x new S.G./0.9. Note: factors are per 1000 L/min and per 1 US gpm

Sample ΔP calculation

UH210 Series 13" length housing with S20 side manifold flange using AN grade media. Operating conditions 100 L/min flow rate using a hydraulic fluid of 50 cSt and specific gravity (s.g.) 1.2.

Total Filter ∆P

- = ΔP housing + ΔP element
- = (0.27 x 1.2/0.9) bard (housing)
- + ((100 x 1.70/1000) x 50/32 x 1.2/0.9) bard (element)
- = 0.36 (housing) + 0.35 bard (element)
- = 0.71 bard (10.3 psid)

Ordering Information

For new installations, select one complete part number from each section below

Section 1 Housing P/N: UH210



Note: Pall Athalon filter housings are supplied without filter elements or warning devices fitted. Never operate the filter unless a filter element is fitted and all warning device ports are sealed.

Note: Z indicates fluorocarbon seals are standard. Other options are available; contact Pall. Housing P/N designates indicator port fitted with a plastic shipping plug.

Table A	Table B
Port & Length Options	Bypass & Orientation Options
Tables 1, 2 and 3	Table 4
K2004Z	G3 or G6
K2008Z	G3 or G6
K2013Z	G3 or G6
K2020Z	G3 or G6
S2004Z	G3, G6, G3H, or G6H
S2008Z	G3, G6, G3H, or G6H
S2013Z	G3, G6, G3H, or G6H
S2020Z	G3 or G6

Table 1: Housing Port Options

Code	Port Style	Max. Operating Pressure
K	Top Manifold Mount	414 bar (6000 psi)
S	Side Manifold Mount	414 bar (6000 psi)

Table 2: Port Size Tab		Table	3: Housing Length and Seal Options
Code	Port Style	Code Length and Seal Material	
20	1¼" nominal	04Z	4" nominal length, fluorocarbon seals
		08Z	8" nominal length, fluorocarbon seals
		13Z	13" nominal length, fluorocarbon seals
		20Z	20" nominal length, fluorocarbon seals

Table 4: Bypass Valve and Service Options

Code	Bypass Valve and Service Type	
G3	4.5 bard (65 psid) bypass valve, Cap service, metric port	
G3H	4.5 bard (65 psid) bypass valve, Head service, metric port	
G6	4.5 bard (65 psid) bypass valve, Cap service, imperial port	
G6H	4.5 bard (65 psid) bypass valve, Head service, imperial port	

Seal Kit P/N: SH 210 SKZ

*Other seal material options are available; Contact Pall.

Section 2 Element P/N: UE 210

Note: Z indicates fluorocarbon seals are standard. Other options are available; contact Pall.



Code	$\beta_{X(C)} \ge 2000$ based on ISO 16889	CST Rating*
AZ	3	07/04/01
AP	5	11/08/03
AN	7	13/09/04
AS	12	15/11/06
AT	25	16/14/08

* CST: Cyclic Stabilization Test to determine filter rating under stress conditions, based on SAE ARP4205

Table 3

Table 5

Section 3 (At least one Differential Pressure Indicator or 'B' type blanking plug must be ordered)

Differential Pressure Indicator P/N: RC Z091 Z

Table 6	Table 7

Note: If no differential pressure indicator is selected, 'B' type blanking plug (P/N HC9000A104Z) must be ordered separately and fitted to replace the plastic shipping plug. **Note:** Z indicates fluorocarbon seals are standard. Other options are available; contact Pall.

Table 6: Indicator Options

Code	Brass Option indicator	
A218M	Electrical switch (SPDT) with Hirschmann connector	
A218R	Electrical switch (SPDT) with Hirschmann connector with Red and Green LED indicators	
A219D	Visual indicator	

Code	Stainless Steel indicator	
778NZ	Visual filter with thermal lockout	
861CZ	Electrical Switch (SPDT) with 6" leads	
861CZ*	Electrical switch (SPDT) with Hirschmann connector	
771BZ	Electrical switch (SPDT) with 3-pin	
Other options available; contact Pall.		

*Requires YM suffix after SS code from Table 7

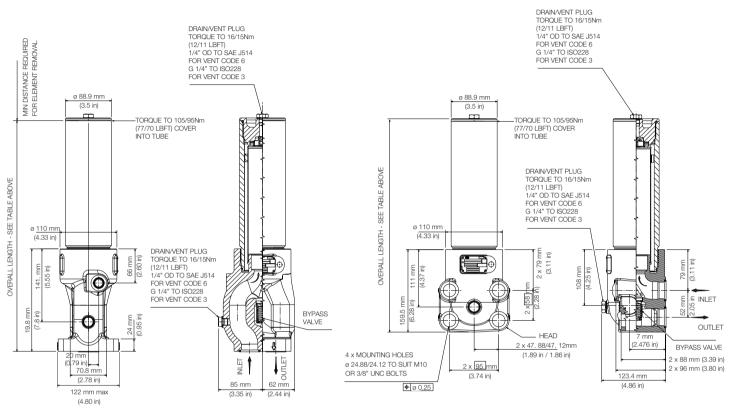
Table 7: Differential Pressure Indicator Material

Code	Pressure Setting
Omit	Brass Indicator
SS	Stainless Steel Indicator: recommended for high pressure cycle applications with pressures > 200 bar (3000 psi)

Other setting options are available; contact Pall.

Dimensional Empty Weight kg (lb) Length Overall Length mm (in) Cover Service Head Service Element Removal Drawings Code Flement Removal s ĸ κ Clearance mm (in) Clearance mm (in) Dimensions in mm (inches) 04 358.9 (14.13) 320.4 (12.61) 147 (5.79) 143 (5.63) 12.9 (28.4) 12.3 (27.1) 08 460.9 (18.15) 422.0 (16.61) 248 (9.76) 243 (9.57) 14.7 (32.4) 14.1 (31.1) 383 (15.08) 13 595.1 (23.43) 556.6 (21.91) 380 (14.96) 17.1 (35.1) 16.7 (36.8)

765.3 (30.13) 726.8 (28.61)



553 (21.77)

N/A

K20 OPTION SHOWN

Pall Corporation

Port Washington NY 11050

+44 (0)23 9233 8000 telephone

+44 (0)23 9233 8811 fax industrialeu@pall.com

25 Harbor Park Drive

+1 516 484 3600

+1 800 289 7255

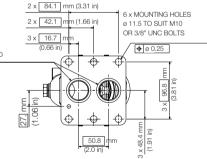
Portsmouth - UK

20

The equipment has been assessed in accordance with the guidelines laid down in The European Pressure Directive 97/23/EC and has been classified within Sound Engineering Practice S.E.P. Suitable for use with Group 1 and 2 fluids only. Consult Sales for other fluid gas group suitability.

PAI

2 x O-RINGS - 220 TO BS1806 TO BE SUPPLIED S20 OPTION SHOWN





S

20.4 (45.0) 19.8 (43.7)

Visit us on the Web at www.pall.com

Pall Corporation has offices and plants throughout the world. For Pall representatives in your area, please go to www.pall.com/contact

Because of technological developments related to the products, systems, and/or services described herein, the data and procedures are subject to change without notice. Please consult your Pall representative or visit www.pall.com to verify that this information remains valid.

© Copyright 2016, Pall Corporation. Athalon, Pall and PALL are trademarks of Pall Corporation. ® Indicates a trademark registered in the USA. Better Lives. Better Planet and Filtration. Separation. Solution.sm are service marks of Pall Corporation.

Filtration. Separation. Solution.sm

telephone

toll free US

April 2016