

Athalon® maximum-life filters deliver the highest level of sustained fluid system protection, across all applications, regardless of severity.

Featuring an industry leading Beta_{X(C)}=2000* filter efficiency; the highest rated filter performance available today.

(* per ISO 16889)

Notes and Specifications Filter Housing

- Flows to 835 L/min (220 US gpm)
- Pressures to 28 bar (400 psi)
- Port Size 2" and 2½"
- Rated Fatique Pressure:

0-23 bar (330 psi) per NFPA T2.06.01R2-2001 CAT C/90/*(1 million cycles), verified by testing at 0-27 bar (392 psi) for 1 million cycles.

• Filter Element Burst Pressure:

10 bard (150 psid)

· Fluid Compatibility:

Compatible with all petroleum oils and most water glycols, water-oil emulsions, and synthetic hydraulic and lubrication fluids

• Temperature Range:

Fluorocarbon Seals:
-29 °C to 120 °C (-20 °F to 248 °F)
60 °C (140 °F) maximum in HWCF or water glycol fluids

· Bypass Valve Setting:

1.7 bard (25 psid) or 4.5 bard (65 psid)

Indicator Pressure Setting:

1.1 bard (16 psid) or 3.5 bard (50 psid)

Materials of Construction:

Head, cover: Steel/cast iron

Tube: Aluminium

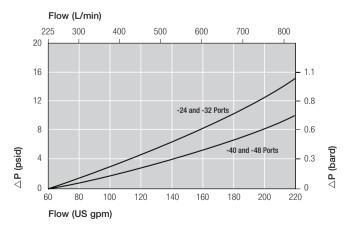
• Filter Element:

Inorganic fibers impregnated and bonded with epoxy resins. Polymer endcaps. Anti-static media design

Pressure Drop Information

Housing pressure drop using fluid with 0.9 S.G.

Housing pressure drop is directly proportional to specific gravity.



UR699 Series

Athalon® Return Line Filters

- Keeps fluids the cleanest, longest, for the greatest value
- Provides consistent, reliable, protection of system components over the full service life of the filter element
- Rapidly achieves and sustains required fluid system cleanliness
- Delivers maximum filter capacity in the smallest footprint
- Prevents electrostatic discharge from damaging your filter and degrading your fluid

Features

- Patented Ultipleat (laid-over pleat) filter medium pack
- Pall Stress-Resistant Technology (SRT) Media
- Coreless filter element configuration
- Low clean differential pressure for low energy operation



UR699 Series filter housing

Element Pressure Drop

610 Series Filter Elements - bard/1000 L/min (psid/US gpm)

Length Code	AZ	AP	AN	AS	AT
20	1.31 (0.072)	0.56 (0.030)	0.43 (0.023)	0.31 (0.017)	0.19 (0.011)
40	0.70 (0.038)	0.30 (0.016)	0.23 (0.013)	0.17 (0.009)	0.10 (0.006)

Multiply actual flow rate times factor in table below to determine pressure drop with fluid at 32 cSt (150 SUS), 0.9 S.G. Correct for other fluids by multiplying new viscosity in cSt/32 (SUS/150) x new S.G./0.9. Note: factors are per 1000 L/min and per 1 US gpm

Sample ΔP calculation

UR699 Series 40" length housing with F40 (2.5" ISO 6162) split flange ports using AN grade media. Operating conditions 500 L/min flow rate using a hydraulic fluid of 50 cSt and specific gravity (s.g.) 1.2.

Total Filter ∆P

- = ΔP housing + ΔP element
- $= (0.28 \times 1.2/0.9)$ bard (housing)
- + ((500 x 0.23/1000) x 50/32 x 1.2/0.9) bard (element)
- = 0.37 (housing) + 0.24 bard (element)
- = 0.61 bard (8.8 psid)

Ordering Information

For new installations, select one complete part number from each section below

Section 1 Housing P/N: UR699



Note: Pall Athalon filter housings are supplied without filter elements or warning devices fitted. Never operate the filter unless a filter element is fitted and all warning device ports are sealed.

Note: Z indicates fluorocarbon seals are standard. Other options are available; contact Pall. Housing P/N designates indicator port fitted with a plastic shipping plug.

Table A

Port & Length Options		
Tables 1, 2 and 3		
CA3220Z		
CA3240Z		
CA3220Z		
CC3240Z		
CD4020Z		
CD4040Z		
CF4020Z		
CF4040Z		

Table 1: Housing Port Options

Code	Port Style
А	SAE J1926 straight thread
С	BSP ISO 228 threads
D	Flange J518C code 61
F	ISO 6162 split flange

Table 2: Port Size

Code 32 40

2: Port Size	Table 3: Housing Length and Seal Option	
Port Style	Code	Length and Seal Material
2" nominal	20Z	20" nominal length, fluorocarbon seals
2 ½" nominal	40Z	40" nominal length, fluorocarbon seals

Table 4: Bypass Valve and Service Options

Code	Bypass Valve and Service Type		
А	1.7 bard (25 psid) bypass valve, cover service		
G	4.5 bard (65 psid) bypass valve, cover service		
N	No bypass valve		

Seal Kit P/N: UR699SKZ

*Other seal material options are available; Contact Pall.

Section 2 Element P/N: UE 610





Note: Z indicates fluorocarbon seals are standard. Other options are available; contact Pall.

Table 5: Filter Element Options

Code	β _{X(C)} ≥2000 based on ISO 16889	CST Rating*
AZ	3	07/04/01
AP	5	11/08/03
AN	7	13/09/04
AS	12	15/11/06
AT	25	16/14/08

* CST: Cyclic Stabilization Test to determine filter rating under stress conditions, based on SAE ARP4205

Section 3 (At least one Differential Pressure Indicator or B'type blanking plug must be ordered

Differential Pressure Indicator P/N:

Z



Note: If no differential pressure indicator is selected, 'B' type blanking plug (P/N HC9000A104Z) must be ordered separately and fitted to replace the plastic shipping plug.

Note: Z indicates fluorocarbon seals are standard. Other options are available; contact Pall.

Table 6: Indicator Options

Code	Brass Option indicator		
A218M	Electrical switch (SPDT) with Hirschmann connector		
A218R	Electrical switch (SPDT) with Hirschmann connector		
	with Red and Green LED indicators		
A219D	Visual indicator		

Table 7: Indicator Pressue Setting Option*

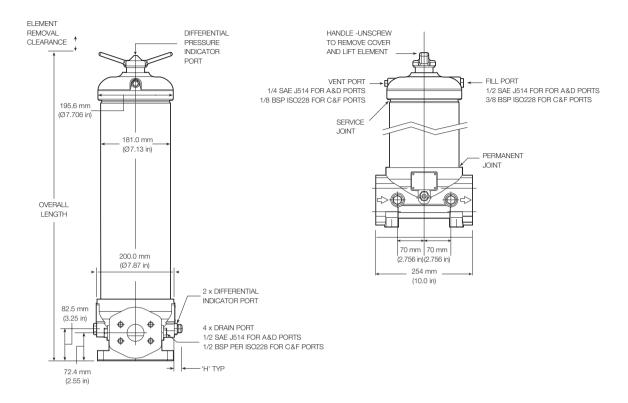
Code	Valve
084	For 'A' Valve Option - Housings (1.1 bard - 16 psid)
091	For 'G' and 'N' Valve Options - Housings (3.5 bard - 50 psid)

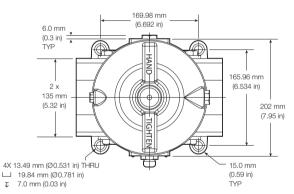
^{*} Other setting options are available; contact Pall.

Dimensional Drawings

Dimensions in mm (inches)

Length Code	Overall length mm (in)	Element Removal Clearance mm (in)	Empty Weight kg (lb)
20	762 (30)	443 (17.5)	26 (58)
40	1270 (50)	951 (37.5)	36 (80)





The equipment has been assessed in accordance with the guidelines laid down in The European Pressure Directive 97/23/EC and has been classified within Sound Engineering Practice S.E.P. Suitable for use with Group 1 and 2 fluids only. Consult Sales for other fluid gas group suitability.



25 Harbor Park Drive
Port Washington, NY 11050
+1 516 484 3600 telephone
+1 800 289 7255 toll free US

Portsmouth - UK

+44 (0)23 9233 8000 telephone +44 (0)23 9233 8811 fax www.pall.com/contact



Visit us on the Web at www.pall.com

Pall Corporation has offices and plants throughout the world. For Pall representatives in your area, please go to www.pall.com/contact

Because of technological developments related to the products, systems, and/or services described herein, the data and procedures are subject to change without notice. Please consult your Pall representative or visit www.pall.com to verify that this information remains valid.

© Copyright 2019, Pall Corporation. Pall, (PALL), and Athalon are trademarks of Pall Corporation.

® Indicates a trademark registered in the USA. Better Lives. Better Planet. and Filtration. Separation. Solution.sм are service marks of Pall Corporation.